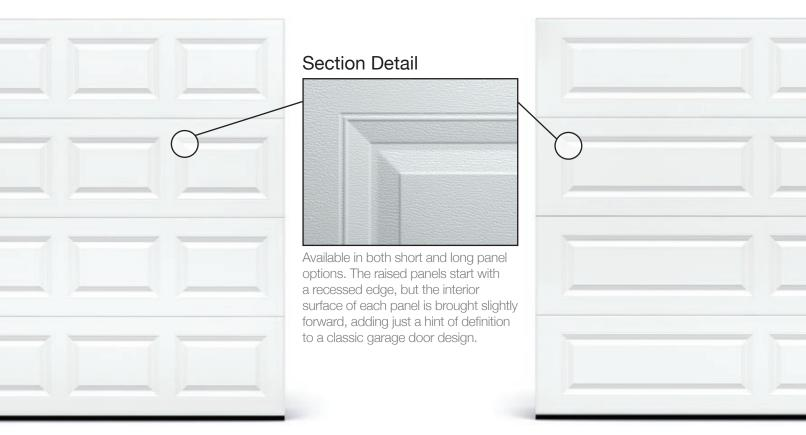
RAISED PANEL








Model Comparison Chart

GOOD				BETTER			BEST	
Panel Style / Model Number ³								
Short Raised Panel	2250	2240	2255	2251	2241	2283	2206	2216
Long Raised Panel	4250	4240	4255	4251	4241	4283	4206	4216
Section Construction	2in. Thick - 1-Sided Steel		2in. Thick - 1-Sided Steel with Vinyl Back	2in. Thick - 1-Sided Steel with Vinyl Back		2in. Thick - 2-Sided Steel	1-1/2in. Thick - 2-Sided Steel	2in. Thick - 2-Sided Stee
Section Material	Standard / 25 ² Ga. Steel	Heavy Duty / 242 Ga. Steel	Standard / 25 ² Ga. Steel	Standard / 25 ² Ga. Steel	Heavy Duty / 24 ² Ga. Steel	Medium Duty / 272 Ga. Steel	Medium Duty / 27 ² Ga. Steel	Heavy Duty / 272 Ga. Steel
Insulation Type	No Ins	sulation	Polystyrene	Polys	styrene	Polystyrene	Polyurethane	Polyurethane
Thermal Rating			R-3.56	R-7.94		R-9.65	R-13.40	R-17.19
Personalize Your	Garage Door							
Colors ¹	White, Almond, and	Sandstone are availab	le on all Models.					
Brown	•	•	•	•	•	•		•
Bronze	•		•	•		•		•
Gray	•		•	•		•		•
Desert Tan	•		•	•		•		•
Black	•		•	•		•		•
Graphite						•		
Evergreen		•			•	•		•
Powder Coating ¹	188 Colors	188 Colors	188 Colors	188 Colors	188 Colors	188 Colors		188 Colors
Painted Woodtones ¹	•		•	•				
Accents Woodtones ¹						•		•
Carbon Oak						•		
Windows / Inserts	•	•	•	•	•	•	•	•
Glass	Plain, Frosted, Tinted	d, Obscure, and Glue (Chip are available on all Mo	odels.				
Designer Glass						•	•	•
					I.			

¹ Refer to your local C.H.I. Dealer for exact color and woodtones match. 2 Lower steel gauge [ga.] number indicates stronger steel. 3 Model number indicates construction, window, and panel style.

Personalizing Options For all window and glass options see pages 14-15





POWDER COATING¹



Our in-house powder coating provides multiple color options while providing a maintenance free, durable finish.

PAINTED WOODTONES¹



ACCENTS WOODTONES¹



PERSONALIZING OPTIONS Not all options shown are available with every style.

We offer a variety of personalizing options to help your home stand out in your neighborhood. After choosing your door's style and color, add glass, window designs, or hardware to dramatically change the overall look of your door and add to your home's appeal.

Raised Panel, Stamped Carriage House, and Stamped Shaker colors*



POWDER COATING*



Our in-house powder coating provides multiple color options while providing a maintenance free, durable finish.

PAINTED WOODTONES*



Raised Panel, Stamped Carriage House, Stamped Shaker ACCENTS WOODTONES*




Stamped Carriage House **DECORATIVE HARDWARE**




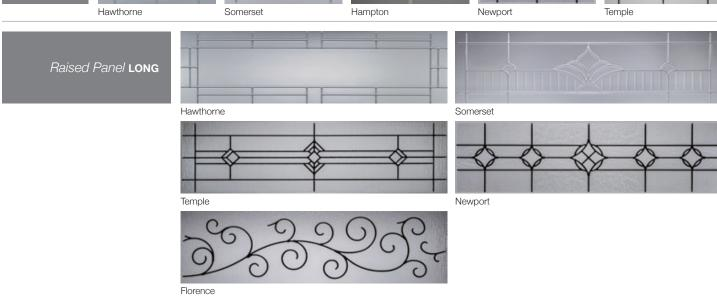












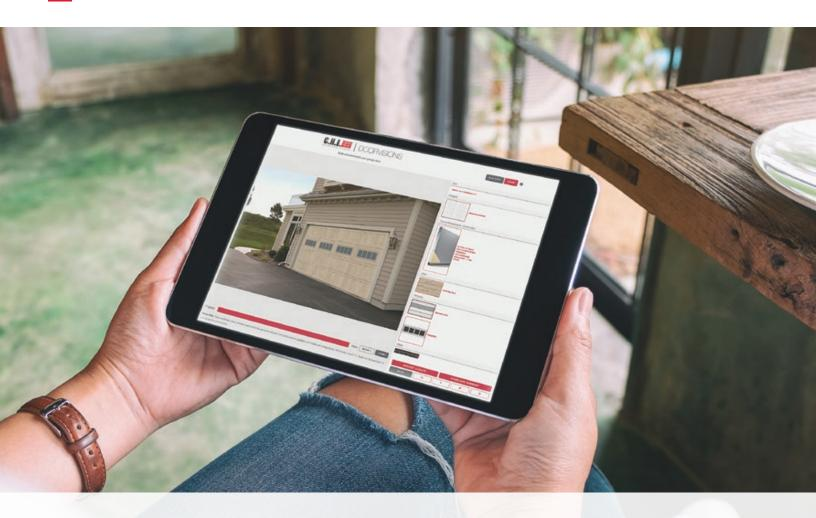
Stamped Carriage House and Stamped Shaker oversized

Newport

Florence

Florence







DOORVISIONS

Bring your vision to life.

C.H.I. DEALERS

A BETTER BUYING EXPERIENCE

All C.H.I. doors, replacement parts, and accessories are sold only through our network of C.H.I. dealers: dedicated professionals who install and service our doors with the same quality and workmanship we use to manufacture them.

chiohd.com | 1485 Sunrise Drive | Arthur, IL 61911 | USA

Northbay Garage Lic # 967350 Doors (707) 795-D00R (3667)